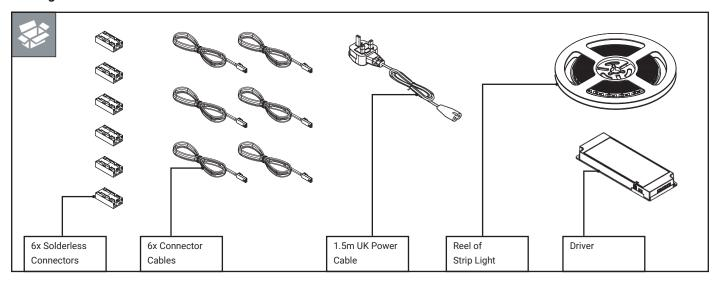


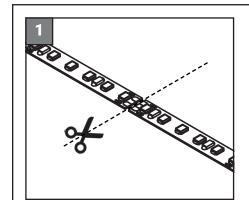
## Syndeo Plug & Play LED Strip Light Kit - Instructions



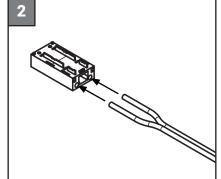
## **Package Contains**



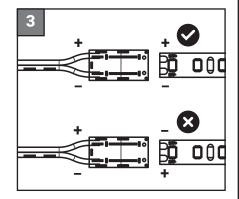
## Instructions



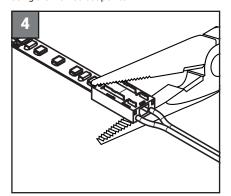
1. Cut the strip light at your desired length using the marked cut-points.



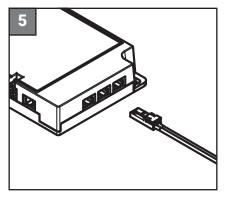
2. Insert wires into the solderless connector.



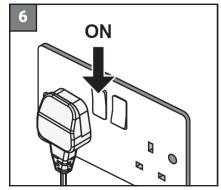
3. Insert strip light into the solderless connector and check the polarity.



4. Compress the metal clips on the solderless connector to secure the wire and strip light.



5. Insert syndeo connector into the driver



6. Turn on power to the driver.